© Edgecumbe Consulting Group 2018

Gary Ross 15 June 2018

Patient Feedback Report



EDGECUMBE DOCTOR 360°

Introduction

This report is based on the Doctor 360° questionnaires completed by yourself and your patients.

For each question, your performance scores are broken down, comparing your own rating with that of your patients and our benchmark. `The bar graphs also show the number of patients who rated each question and the range of ratings.

The feedback in this report will help you compare the standards of care you feel you deliver with how others perceive you. We recommend you ask your appraiser or counselling colleague to look through the report with you.

Understanding Your Report

Each question was rated using the following scale:

6 => Extremely effective/excellent

5 => Very effective/very good

4 => Effective/good

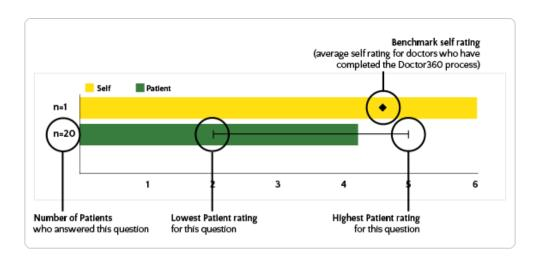
3 => Mostly effective/satisfactory

2 => Partially effective/less than satisfactory

1 => Not effective/poor

C/C => Cannot Comment

On the next page is an annotated example of the charts that appear in this report.





Patient feedback



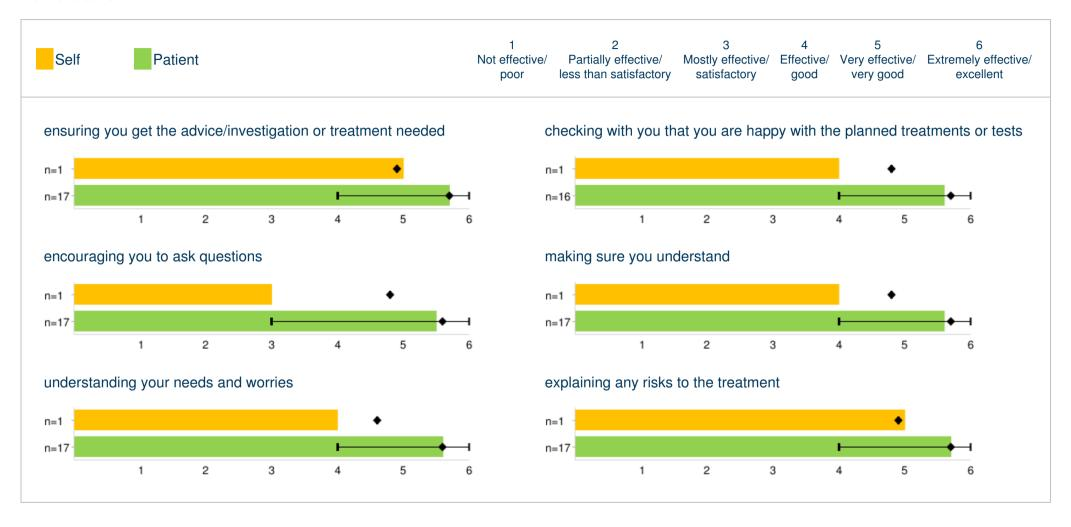




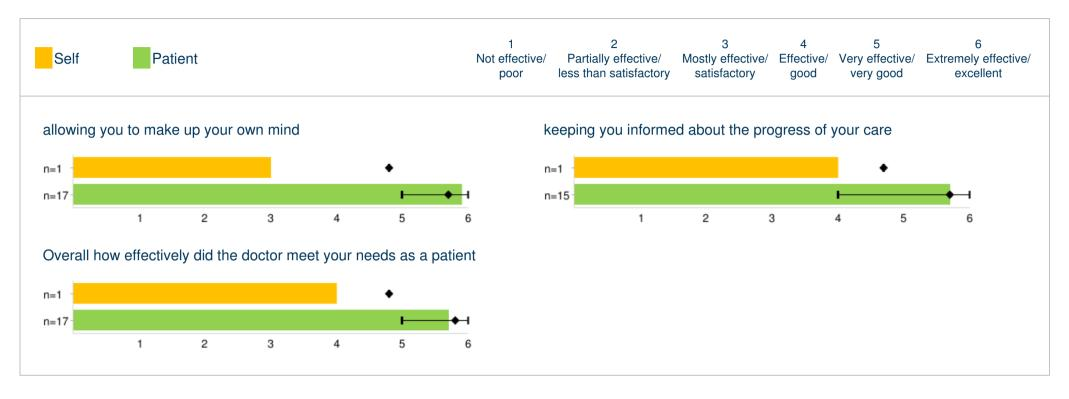








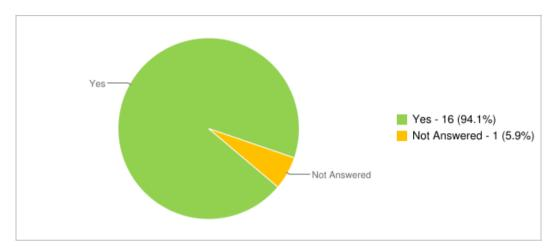






Patient Recommendations

Each patient was asked "would you recommend the doctor to family or friends?" The following chart summarises the responses received.



Self Comments

Patient Comments

Mr Ross was very professional, pleasant and personable. Excellent doctor!

Accent can be a little tough to understand as he talks low and fast.

He made me feel really comfortable and at ease. I couldn't be happier.

reassuring.
ng the shape I wanted.
Some may find his manner brusque - I didn't, but he is want more of that - For me, this approach is spot on.
nner.

EDGECUMBE DOCTOR 360°

Whitefriars Business Centre,
2nd Floor, Whitefriars, Lewins Mead, Bristol, BS1 2NT

Tel: +44 (0)117 332 8255
Email: support@edgecumbe.co.uk
Web: www.doctor360.co.uk